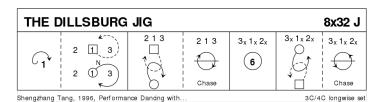
NHH 2016 Friday Dance

1 THE DILLSBURG JIG J32 · 3/4L

Shengzhang Tang: Performance Dancing with ... · Crib: Eric Ferguson's SCD Cribs · Diagram: Keith Rose's Diagrams

- 1- 1c long cast (2c up); dance between 3c and cast up to (2,1,3)
- 9- All c dance Rsh round P to finish (2,1,3) facing clw; all chase ½ clw (3x,1x,2x)
- 17– All circle6 L and back
- 25- All c dance Lsh round P to finish (3x,1x,2x) facing cclw; all chase ½ cclw (2,1,3)



2 MAGGIE LAUDER S32 · 2/4L

Thomas (19C) Wilson: RSCDS X 8 · Crib: Eric Ferguson's SCD Cribs · Diagram: Keith Rose's Diagrams

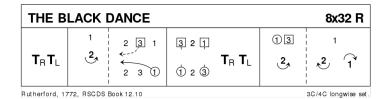
- 1- 1c+2c set twice; half RHA {4}
- **9** 2c+1c set twice; half LHA {4}
- 17- 1c lead down {3}, up {3}, cast off to 2pl (2c up)
- **25–** 2c+1c R&L

MAGGIE LAUDER			8x32 S
1 2 S ₂ RA	2x 1x S 2 LA	$ \Rightarrow \uparrow $	2 1 RL
Wilson, 1816, RSCDS Book 1	_		2C/4C longwise set.

3 THE BLACK DANCE R32 · 3/4L

Rutherford: RSCDS XII 10 · Crib: Eric Ferguson's SCD Cribs · Diagram: Keith Rose's Diagrams

- 1- 1c turn RH; LH
- **9** 1M leads 1W to just below 3W, he brings back 3W
- 17- 1M+3W & 1W+3M turn RH; LH
- 25– 1M leads 3W back to place {3}, leads back his P | 1c cast to 2pl (2c up).



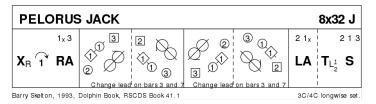
4 PELORUS JACK J32 · 3/4L

Barry Skelton: RSCDS XLI 1 · Crib: Eric Ferguson's SCD Cribs · Diagram: Keith Rose's Diagrams

- 1- 1c cross RH, cast (2c up); 1c+3c RHA, finish 1M facing 1cnr, 1W behind him
- 9- 1c in tandem +1cnrs ½ diagonal Reel3, Rsh to 3W (1M & 1W loop R singly for lead change, so 1W now leads P); ½

diagonal Reel3, Rsh to 2W (+ lead change)

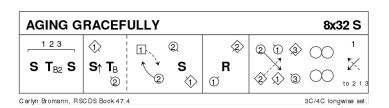
- 17- Continue pattern twice
- **25** 2c+1c LHA; 1c turn LH ½ | all set (2,1,3)



5 AGING GRACEFULLY S32 - 3/4L

Carlyn Bromann: RSCDS XLVII 4 · Crib: Eric Ferguson's SCD Cribs · Diagram: Keith Rose's Diagrams

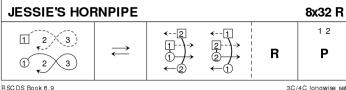
- All set | turn BH twice | set
- 1W+2M set adv. | turn BH; pass Rsh 9to exchanged places | set
- 17-1M+2W repeat (2x,1x,3)
- 25-2c cross down into Reels3 on sides, 1c start out and up, and cross up at end (2,1,3)



R32 · 3/4L 6 JESSIE'S HORNPIPE

RSCDS VIII 9 · Crib: Eric Ferguson's SCD Cribs · Diagram: Keith Rose's Diagrams

- 1c (start Rsh) parallel Figs8 on own sides round 2c+3c
- 1c lead down the middle and up, finish 9-1c NHJ facing 2c NHJ
- 2c make an arch and dance up, 1c 17dance down under, all swivel inwards



to face back | return same way, 1c making the arch; repeat, bottom couple making each arch

1c+2c Poussette 25-

Variant: on [1-8] mirror Figs8, 1c starting inwards (flows better on bar 9)

7 **ROARING JELLY** J32 · 3/4L

Hugh Foss: Glendarroch Scottish Dance Sheets · Crib: Eric Ferguson's SCD Cribs · Diagram: Keith Rose's Diagrams


- 1c cross RH | cast off (2c up); cross RH, 1c casts R round 3cnr to finish in line across between 2cnr and 3cnr
- Circle6 and back 9–
- 1c change places up/dn RH | Fig8 17round 4cnr and 1cnr, start Rsh), finish on sideline facing 2cnr
- **ROARING JELLY** 8x32 J 6 \mathbf{X}_{R} 1 Hugh Foss, 1966, Glendarroth Sheet 6 3C/4C longwise set

1c Reels3{6} on opposite sides (Rsh to 2cnr) | cross RH 25-

8 MISS OGILVIE'S FANCY S32 · 3/4L

William (18C) Campbell: RSCDS XX 8 · Crib: Eric Ferguson's SCD Cribs · Diagram: Keith Rose's Diagrams

- 1c+2c Poussette (1,2,3) 1-
- 1c lead down the middle and up | cast 9off (2c up)
- 1c+3c Circle4 and back 17-
- 2c+1c R&L 25-



9 ANDERSON'S RANT R32 · 3/4L

Miss Milligan's Miscellany of Scottish Country Dances · Crib: Eric Ferguson's SCD Cribs · Diagram: Keith Rose's Diagrams

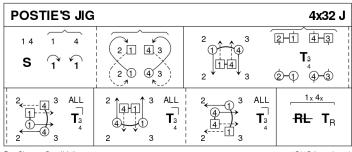
- 1- Mirror Reels3 on the sides, 1c crossing down to start
- **9–** Repeat, 1c crossing back to own sides
- 17- 1c lead down the middle (2c up); and up to 2pl
- 25- 1c cross up for ½Fig8 round 2c; repeat down round 3c

ANDERSON'S RANT			8x32 R
• 💢	• 💸	to 2nd place	2 1 3
R SC DS MMM 1.2			3C/4C longwise set.

10 POSTIE'S JIG J32 · 4/4L

Roy Clowes: A Guide to Scottish Country Dancing (ex-Collins) · Crib: Eric Ferguson's SCD Cribs · Diagram: Keith Rose's Diagrams

- 1- 1c+4c set, cast to middle positions (2c+3c step to end); 1c&4c ½ Fig8 round end C (2,1x,4x,3)
- 9— 1M+4M and 1W+4W cross NHJ, (W under men's arch), turn cnr ¾ with 'free' hand; 1c facing 4c change places NHJ (arch going up), turn cnr as before
- **17–** Repeat (Men's arch; arch going up)
- 25- 1c+4c ½ R&L; turn P RH



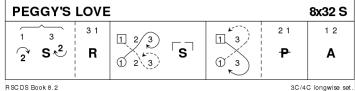
4C/4C longwise set

Note that both times the couple moving UP makes the arch.

11 PEGGY'S LOVE \$32 · 3/4L

RSCDS VIII 2 \cdot Crib: Eric Ferguson's SCD Cribs \cdot Diagram: Keith Rose's Diagrams

- 1- 1c long cast to 3pl while{} 3c set | lead up to 1pl; repeat (1,2,3)
- 9- 1c cross below 2c, cast behind 3c (2c up) and lead up to 1cnrs; set to 1cnrs, to 2cnrs
- 17- 1c lead between 3c, cross and cast up to 2pl, 2c dance in on [20]; 2c+1c ½Poussette
- **25** 1c+2c Allemande (2,1,3)



12 THE REEL OF THE 51ST DIVISION R32 · 3/4L

James Edward McCartney Atkinson: RSCDS XIII 10 · Crib: Eric Ferguson's SCD Cribs · Diagram: Keith Rose's Diagrams

- 1- 1c set | cast off two places (2c up) and lead up to 1cnrs
- 9- 1c set to 1cnr | turn 1cnr RH and join LH in the middle; BiL | turn 1¼ LH to 2cnrs
- **17–** Repeat with 2cnrs | cross to (2,1,3)
- 25- 2c+1c+3c circle6 and back.



Jimmy Atkinson & Peter Oliver, 1940, RSCDS Book 13.10

3C/4C longwise set.